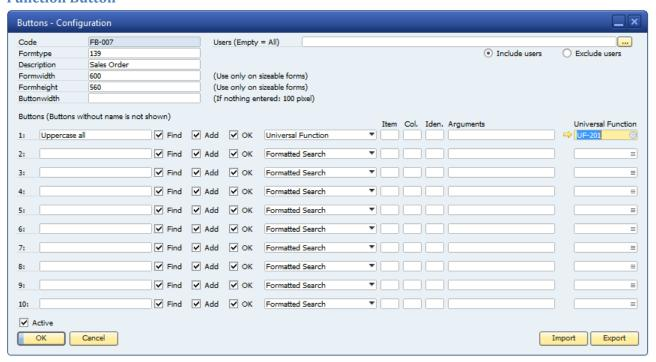
Line Loop - Samples - Automatically add a Freight-item if not present

Summary	
Module	Universal functions
Level	Advanced
Requirements	B1UP 3.6.0.0 or higher

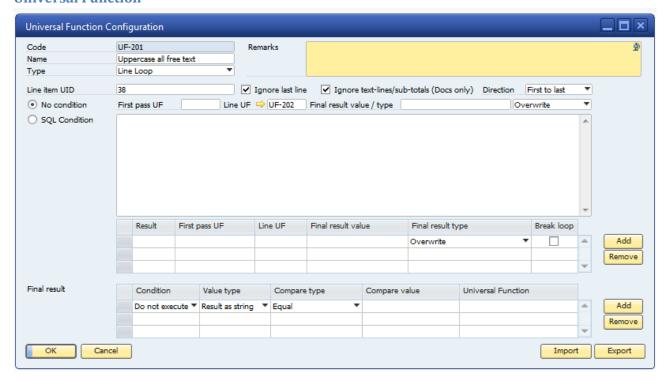
Description

This sample will create a function button on a Sales Order that when pressed will loop all lines in the document and UPPERCASE all text in the Free Text column.

Function Button



Universal Function



Here we set up the Line Loop. The Line item Uid is set to **38** because this is the Matrix Item uid of the Sales order.

Since we wish to react to all lines we choose no condition and enter the data in the no condition fields. If this sample it is quite simple since we only for each line wish to execute a macro (UF-102 shown below). As you can see it is not mandatory to have a first pass Uf. If not needing anything special first time then leave it empty.

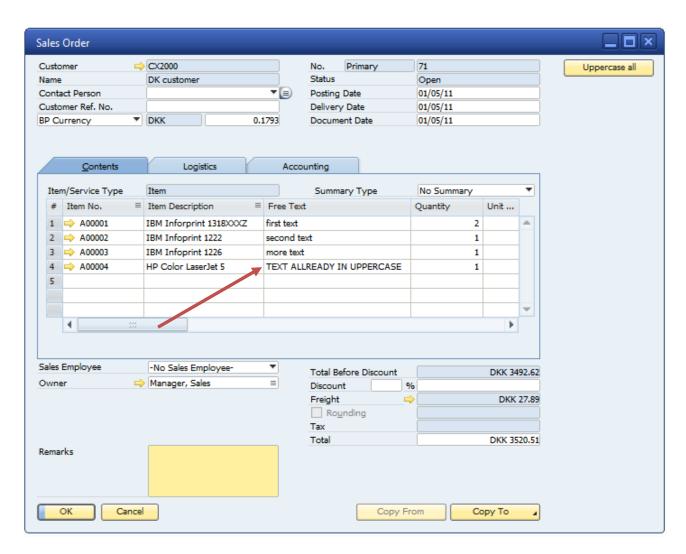
Also in this sample we do not wish a final result so we just leave it blank.

The macro we wish to launch for each line is quite simple as shown here:



Usage

Here we have a sales order with a few lines with sample Free Text



When we press our Uppercase all button all lines will be looped and for each line we end up with Uppercased Free Text

